

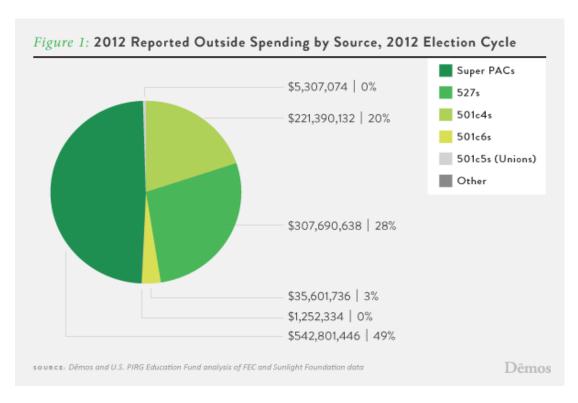


# Distorted Democracy: Big Money and Dark Money in the 2012 Elections

A new analysis of pre-election data from the Federal Election Commission (FEC) and other sources by New Jersey PIRG and Demos shows that outside spending in the first presidential election since *Citizens United* is living up to its hype: new waves of "outside spending" have been fueled by dark money and unlimited fundraising from a small number of wealthy donors.

"While the results of next week's contests are up in the air, one thing is clear: big donors and secret spenders have been drowning out the rest of our voices for months," said NJPIRG Program Associate Peter Skopec.

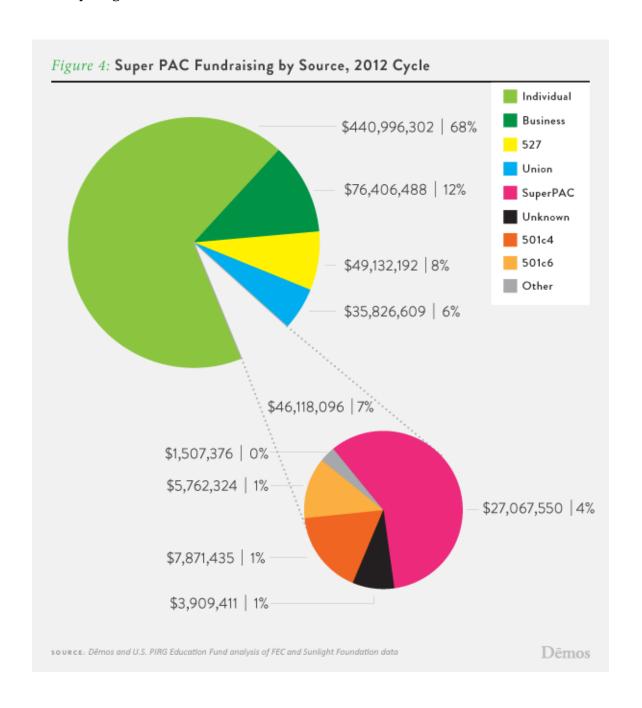
Outside spending organizations reported \$ 1.11 billion in spending to the FEC through the final reporting deadline in the 2012 cycle. That's already a 200% increase over total 2008 outside spending. In New Jersey's Congressional races alone, more than \$3 million in outside spending have been reported.<sup>1</sup>



<sup>&</sup>lt;sup>1</sup> Center for Responsive Politics, *2012 Outside Spending, by Races*, <a href="http://www.opensecrets.org/outsidespending/summ.php?disp=R.">http://www.opensecrets.org/outsidespending/summ.php?disp=R.</a>

### **Large Donor Dominance**

Almost half of all reported outside spending comes from Super PACs, the independent-expenditure-only committees created in the wake of *Citizens United*, and Super PACs continue to receive the bulk of their funds from a tiny set of ultrawealthy megadonors.



\$266.6 million or 60.5% of the 440.9 million raised by Super PACs from individuals came from just 91 people giving at least \$1 million. Just over 1900 donors giving \$10,000 or more were responsible for 97% of this fundraising.

Figure 5: Super PAC Funding by Large Individual Donors, 2012 Cycle

DONORS CONTRIBUTING AT LEAST	\$5,000	\$10,000	\$20,000	\$50,000	\$100,000	\$500,000	\$1,000,000
Number of Donors	2641	1908	1343	899	629	163	91
Aggregate Amount Contributed	\$431,133,146	\$427,112,306	\$420,845,147	\$408,859,968	\$393,406,092	\$310,364,153	\$266,696,057
Share of all Individual Contributions	97.8%	96.9%	95.4%	92.7%	89.2%	70.4%	60.5%

SOURCE: Dêmos and U.S. PIRG Education Fund analysis of FEC and Sunlight Foundation data

Dēmos

"On Election Day, we're all supposed to have an equal say," said Adam Lioz, Counsel for Demos. "But, next week a small group of millionaires and billionaires will have more influence than millions of middle class families."

Figures<sup>2</sup> show that while small donors are playing a role in campaign fundraising, unlimited large donor money can easily wipe out those gains. The two Presidential campaigns combined have reported raising \$394.4 million from small donors giving less than \$200, who are at least 1,972,000 individuals. But just 629 megadonors contributing \$100,000 or more were responsible for giving a comparable amount – \$393.4 million – in Super PAC donations.

"Because of their wealth and the Supreme Court's equation of money with speech, those megadonors are able to amplify their voices to more than 3,100 times the volume of the small donors," noted Peter Skopec with NJPIRG.



Super PACs' biggest fans, Sheldon and Miriam Adelson, have given \$52.2 million in the 2012 cycle, which, though a sizable chunk of change, is just .21% of their net worth. It would take more than 322,000 average American families donating an equivalent share of their wealth, \$162, to match just the Adelsons' giving.

#### **Business Money to Super PACs**

While it is likely that much of the business money coming into the elections is funneled through dark money sources such as the U.S. Chamber of Commerce, which

<sup>&</sup>lt;sup>2</sup> Center for Responsive Politics, *2012 Presidential Race: Source of Funds*, http://www.opensecrets.org/pres12/index.php.

so far has spent at least \$35 million on races nationwide, the analysis found that business corporations remain the second-largest source of Super PAC money, accounting for 12% of all Super PAC funds.

Some of the largest and most active Super PACs receive a significant portion of their funding from businesses. Pro-Romney Restore Our Future received over 20% of its funds from for-profit corporations. Karl Rove's American Crossroads is 16.8% corporate sponsored, with 9.4% of the Dem-aligned Majority PAC funding coming from such sources.

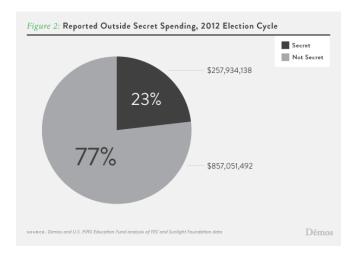
Figure 7: Corporate Sponsored Supe	er PACs
------------------------------------	---------

SUPERPAC	Total Donations	Total Donations from Businesses	Share of Total Donations
Restore Our Future, Inc.	\$156,064,574	\$31,493,857	20.2%
American Crossroads	\$79,901,826	\$13,426,900	16.8%
Freedomworks for America	\$12,357,478	\$5,590,575	45.2%
Workers' Voice	\$15,409,704	\$3,818,260	24.8%
Majority Pac	\$34,876,978	\$3,294,022	9.4%

SOURCE: Démos and U.S. PIRG Education Fund analysis of FEC and Sunlight Foundation data

Dēmos

Polling last week<sup>3</sup> found that 84 percent of Americans agree that corporate political spending drowns out the voices of average Americans, and 83 percent believe that corporations and corporate CEOs have too much political power and influence.



#### **Dark Money**

Of the \$1.11 billion in reported outside spending, \$257.9 million was "dark money" that cannot be traced back to an original source.

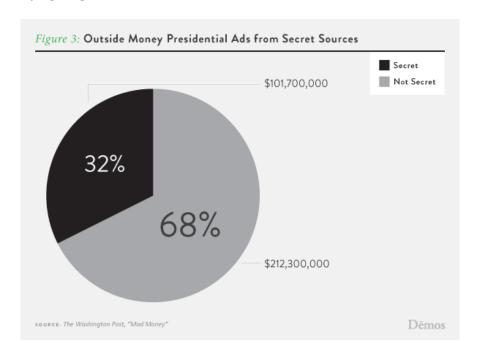
#### **Doubly-Secret Money**

Because of gaps in reporting requirements, spending reported to the FEC is only part of the picture. Groups take advantage of

loopholes in the law to avoid reporting certain communications intended to influence the elections. When all types of outside spending on television ads related

<sup>&</sup>lt;sup>3</sup> Demos, *Citizens Actually United*, <a href="http://www.demos.org/publication/citizens-actually-united-bi-partisan-opposition-corporate-political-spending-and-support">http://www.demos.org/publication/citizens-actually-united-bi-partisan-opposition-corporate-political-spending-and-support</a>

to the presidential race are taken into account, 32% of the spending has come from "dark money" groups that do not disclose their donors.



"Americans across the political spectrum have long held transparency in campaign funding to be crucial," said Skopec. "When citizens can't follow the money voters can't judge the credibility of political communications and corporations and other special interests can fund misleading advertisements while evading accountability."

Last week, new polling<sup>4</sup> found that 76% of Americans support a requirement that companies publicly disclose their contributions to groups like the U.S. Chamber of Commerce that funnel their money into politics.

## **Voting a Critical Counterbalance**

NJPIRG and Demos are encouraging every eligible American to go to the polls by November 6<sup>th</sup> to push back on the power of big money.

"Unlimited, corporate, and secret money continue to undermine the principle of 'one person, one vote," Lioz said. "It's more important than ever that Americans use the power of their votes to push back and make their voices heard."

This is the third release in the NJPIRG and Demos series of analyses on the role of big money in the 2012 elections. Previous reports are available <a href="here">here</a> and <a href="here">here</a> and <a href="here">here</a> and <a href="here">here</a> and lelection in January 2013.

<sup>&</sup>lt;sup>4</sup> Demos, Citizens Actually United.

The New Jersey Public Interest Research Group's Law & Policy Center conducts research and public education on behalf of consumers and the public interest. Our research, analysis, reports and outreach serve as counterweights to the influence of powerful special interests that threaten our health, safety or well-being.

Dēmos is a non-partisan public policy research and advocacy organization. Dēmos works with policymakers around the country in pursuit of four overarching goals—a more equitable economy; a vibrant and inclusive democracy; an empowered public sector that works for the common good; and responsible U.S. engagement in an interdependent world.